





# Programme (2-7)

Time	Programme
5.45pm	Development of Talents to Serve (DOTS) Sec 3 Subj Combination Microsite
6.00pm	Main Room Principal's Address
6.30pm	Breakout Room 2-7
	<ol> <li>Time with Form Teacher</li> <li>Education and Career Guidance</li> <li>Sec 3 Subject Combination Matters</li> </ol>
7.00pm	Q&A





# Programme (2-5 and 2-6)

Time	Programme
5.45pm	Development of Talents to Serve (DOTS) Sec 3 Subj Combination Microsite
6.00pm	Main Room Principal's Address
6.30pm	<u>Main Room</u> 2-5 & 2-6
	<ol> <li>Education and Career Guidance</li> <li>Sec 3 Subject Combination Matters</li> </ol>
6.50pm	Breakout Rooms Time with Form Teachers
7.15pm	<u>Main Room</u> Q&A







# **School Leaders**



Vice-Principal (Academic)

Ms Susan Toh



Principal

Ms Linda Lim



Vice-Principal
(Administration)

Ms Chrystine Woon





# **Key Personnel**





### **Assistant Year Heads**



Sec 1 AYH Mdm Suryati Bte Mail



Sec 2 AYH Ms Carol Soh



Sec 3 AYH
Ms Lum Ying Lee



Sec 4 & 5 AYH Mrs Sharon Tan







### **Print**

- Publications
- Student Handbook,
- Principal's Monthly Letter
- Termly Progress Reports

# Communication Channels

### **Events**

Parent-Teacher Meeting

### **Non Print**

- Tel: 64664525
- School Website
- Email stmargaretss@moe.edu.sg
- Email addresses of all FTs and Subj Trs
- Parents' Gateway

### **People**

Formal/ Informal discussions between parents & staff



# **Communication Channels**

Tel: 64664525 (Office)

Website: www.stmargaretssec.moe.edu.sg

Email: stmargaretss@moe.edu.sg

Email addresses of Form and Subject Teachers

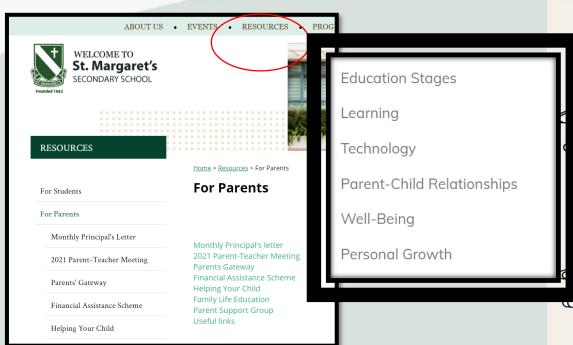
Note: For students who are given mobile phone number of teachers, please contact teachers within working hours (Mon – Fri: 7.30am – 5.00pm)





### St. Margaret's Secondary School

### Slides and Resources



In this Parent Kit issue, we share tips and resources on how you can help your child with the following:

- Practise appropriate device usage
- Manage over-reliance on devices
- Handle cyber bullying
- Show cyber kindness
- Discern real news from fake news



Parents will be able to view resources and tips in the new 'Parenting Resources' on the 'Services' tab.

Here are 3 key features!



Find Schoolbag articles and Parent Kit issues specially curated by MOE.







#### **6 CATEGORIES TO BROWSE FROM**

There are also 27 topics of resources available ranging from 'Learning Attitude', 'Cyber Wellness' to 'School-Home Partnership'.

 We will continue to make more useful resources available for parents through this platform.





### **HIGHLIGHTS & LATEST!**

This section will highlight recommended reads and the latest resources to parents.





#### **HOW WILL PARENTS BE INFORMED?**

The Communications and Engagement Group will be informing parents of this new addition via a Parents Gateway announcement on 7 Feb 2022.





Supporting your child's transition through

# **Secondary School**

Build a caring home environment to nurture the social and emotional skills of your child using these S.A.F.E. tips.

### SUPPORT

- · Find out how your child's preferences are changing. Show interest by asking open-ended
- . Make a habit of chatting at a fixed time each day. E.g. At dinner time.

### **AFFIRM**

- Remember your child's strengths. Build his/her self-esteem in those areas. E.g. "You have the unique ability to get along well with people."
- Praise and affirm efforts in front of relatives and friends.

E.g. "She is very helpful towards her grandparents."



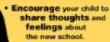
#### **FAMILIARISE**

- Find out what secondary school life is like for students these days.
- Excite him/her about new experiences secondary school students can have.
- Encourage him/her to pick up a new hobby or hone skills in outdoor sports.
- . Limit his/her time spent on digital devices.

### EMPATHISE

Acknowledge your child's varying emotions.

E.g. "I understand you feel anxious about starting school without any of your old friends."



Prioritise sufficient sleep.



Spend Time Chatting. Use T.A.D.

Talk about the different realities faced by teens these days compared to the past.

E.g. How you communicated with friends without social media.

Ask about his/her thoughts and feelings on people and events around him/her or in the news.

E.g. What are some ways of having wholesome fun? How does he/she feel about the different types of jobs that adults slo7

Discuss some acceptable boundaries with regard to the use of electronic devices.

E.g. What are some rules for having a mobile phone (with or without a data plant?



- . Listen attentively to understand what your child might be feeling
- Avoid providing advice immediately when not asked



Ministry of Education



Proce fips may be used with children of other ages too; it depends on each oblid's needs. Using these fips as your child journeys brough the achoof years can help seas unality and souries, and build women and chose relationships of home.



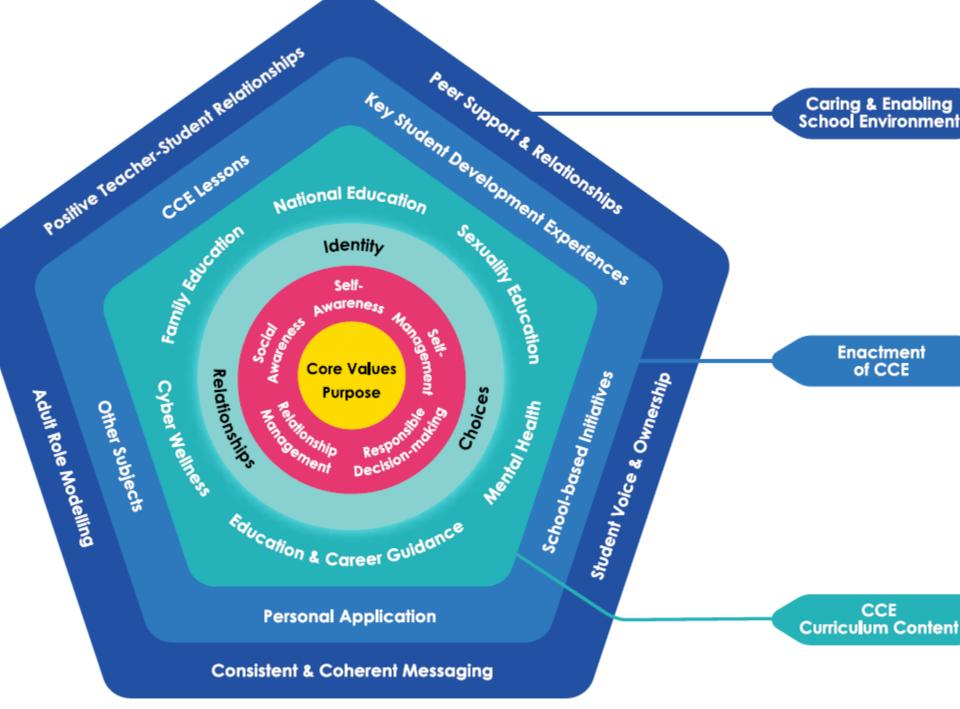



Figure 1: CCE Curriculum Frame



### St. Margaret's Secondary School







#BeWell #BeConnected #BeALight









# Blended Learning and Home-based Learning Days



Every EVEN Wednesdays







# A Typical HBL day



Minimal other inschool activities



Student manages own learning

4 hrs of curriculum

Asynchronous lessons

1 hr of student-initiated learning



Self-directed and independent learners

Passionate and <u>intrinsically</u> <u>motivated</u> learners

# How can I support my child?

- 1. Work with your child to find a conducive space for them to learn (e.g. stable WiFi connection, set a learning routine together, etc)
- 2. Allow your child to take charge of and be accountable for her learning (curriculum & beyond) → Cheer her on, encourage her
- 3. If you do want to be involved, a simple suggestion is to check in at the end of the day and ask her these questions:
  - What did you learn?
  - How did you learn it?
  - How did you know you learnt it?







# Things to consider:



Life Roles, Setting & Events Interests Abilities Values HOPES

EXPECTATIONS

FUTURE

Social and Emotional

Competencies

Proactivity, Adaptability

Resilience

**Lifelong Learning** 

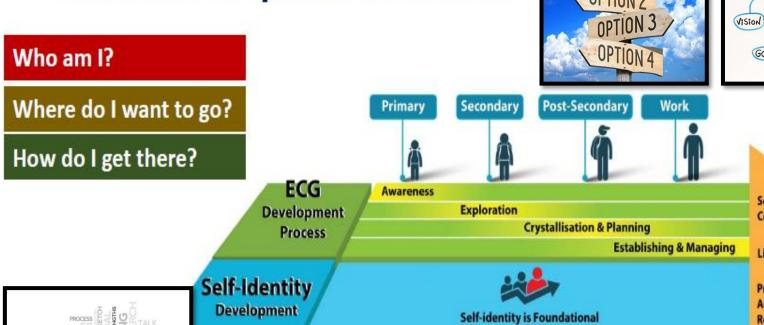
PLANS

GOALS

DREAMS

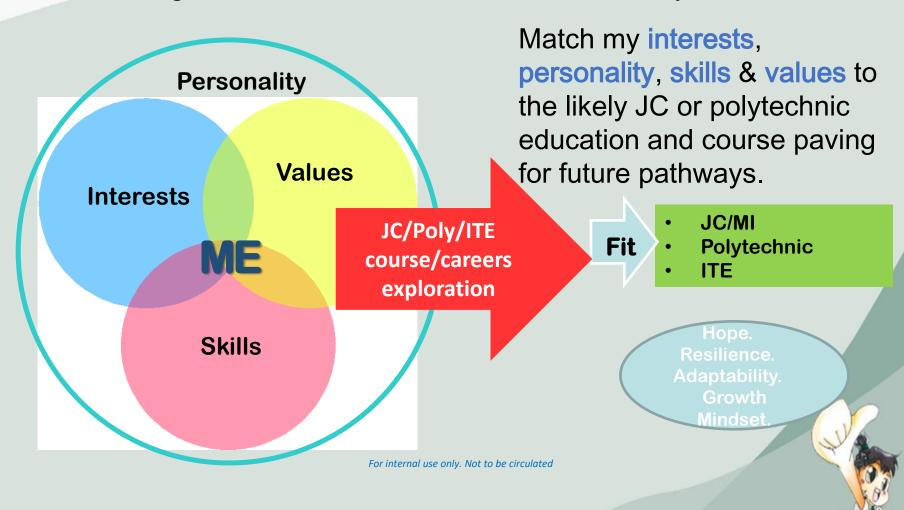
GOALS

# **ECG Developmental Model**





### Know yourself, education and career options.





# St.

### St. Margaret's Secondary School





### **Education Guide**

No matter which education pathway you are on right now, our Singapore education system offers many choices for the next phase of learning that are suited to your interests, abilities and passion.



#### Singapore Education Landscape

Many pathways are worth taking. Find out more about the possible education pathways and plan your next steps.





### **Explore Educational Institutions**

Use this guide to find out more about the different schools and plan your next education pathway.





### **Explore Courses**

Compare different courses offered by postsecondary educational institutions.

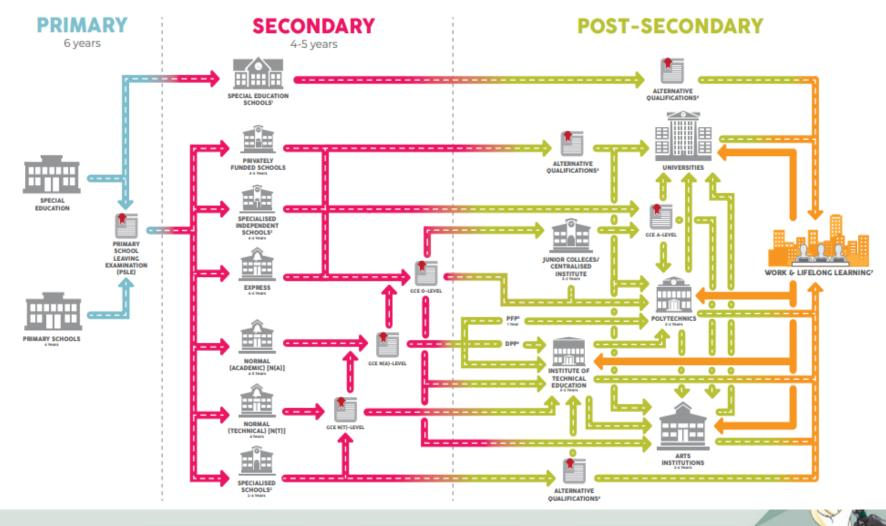
Explore More

### MySkillsFuture Portal

https://www.myskillsfuture.sg



### Singapore's Education System: An Overview



Many Pathways Multiple Opportunities Fulfilling Outcomes for All





### It's not all about the academic results!

- 1. Contribute actively in CCA
- 2. Do well for all the internal assessments
- 3. Build a portfolio
  - Work attachments; community/volunteer work
  - CCAs / School / Personal activities, achievements, projects
- 4. Research on courses and related jobs
  - 1. Attend outreach activities by IHLs
  - 2. Website & brochures
  - 3. Teachers, ECG Counsellors, family/relatives
- 5. Be prepared for interviews / auditions / trials
  - Good oral communication skills
  - Good personal grooming
  - Positive attitude and outlook helps!



### Email:

Ang Hui Min@schools.gov.sg
OR

Every Monday and Tuesday at ECG Room in Library





# Briefing for Sec 3NA (2023) Subject Combinations



# **Key Considerations**

# JOY OF LEARNING



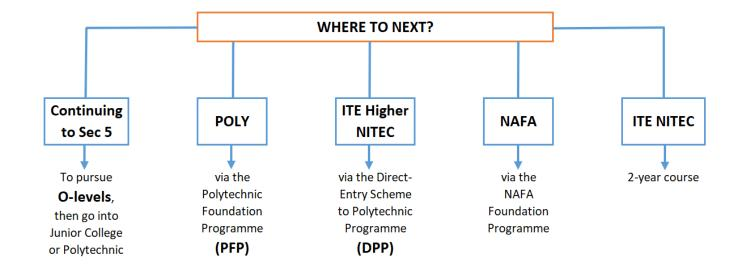


### Ask your child questions like

- I. What subjects do you enjoy at school?
- 2. What subjects are you good at? Would you like to continue studying these?
- 3. What type of learning do you enjoy more? Reading and writing, or handson activity?

# **Key Considerations**

# POSTSECONDARY OPTIONS



- Quality is more important than quantity
- Eligibility for DPP, PFP and Sec 5 depends aggregate score of **ELMAB3** (English, Mathematics, Best 3 Subjects)

# **Our Principles**

Calibrated for post-secondary options

 Breadth of choices to cater to different abilities and interests

Merit-based allocation

## **Qualifying Criteria for 7 subjects**

**E**nglish

**M**athematics

Science

**B**est Humanities

(Geog / Hist / E. Lit)

 Average EMSB as an indicator of students' ability to manage their learning well

 EMSB 60% (overall results) → eligible to offer 7 subjects

### Sciences, Mathematics and Humanities

Science (Chemistry, Physics)

Science (Chemistry, Biology)

• All students offer Chemistry component as it opens up more post-Secondary options.

**Elementary Mathematics** 

**Additional Mathematics** 

Principles of Accounts (POA)

Minimum criteria to offer Additional Math is

© 65% (Overall) for Sec 2 Math, or

2 50% (Overall) for Sec 2 SBB (Express) Math

Humanities (Social Studies, Geography)

**Humanities (Social Studies, History)** 

 Social Studies component is compulsory for all students.

### **Coursework Subjects**

Drama (O-level)

Music (O-level)

Art

Nutrition & Food Science

- Assessment for the above subjects are split into two components:
   Written Paper (40%) and Coursework (60%).
- Coursework assessment takes place continuously throughout Sec 4.
- Assessment by coursework enables students to express themselves in different ways than writing.

## **Higher Level Subjects**

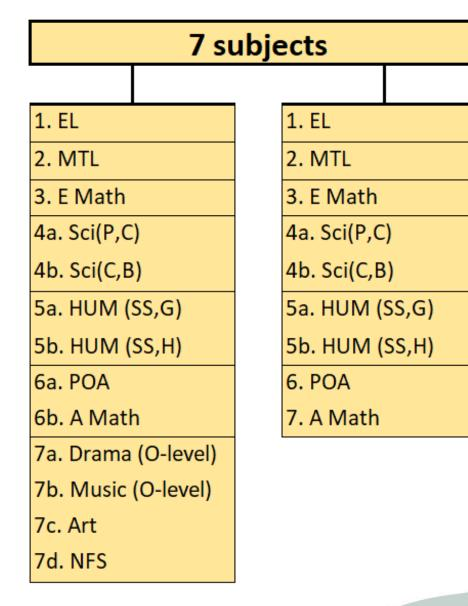
Higher Level Subjects and Qualifying Criteria		
O-level EL		
O-level MTL	Must have taken the respective	
O-level E Math	subjects in Sec 2 at Higher Level (SBB), and scored at least 50%	
O-level Sci(C,B) / Sci(P,C)	(Overall).	
O-level Drama	Completed Drama Elective programme at Sec 2.	
O-level Music (EMP)	Pass the Enhanced Music Programme (EMP) Selection Test.	

Note: Each student is allowed to take up no more than three Higher Level subjects.

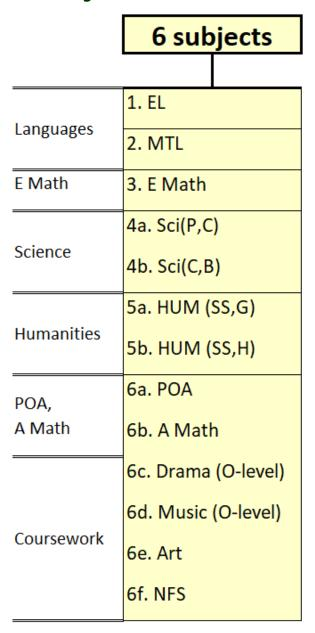
 N(A) course students may opt to offer these subjects at the O-levels, if they meet the pre-requisites.

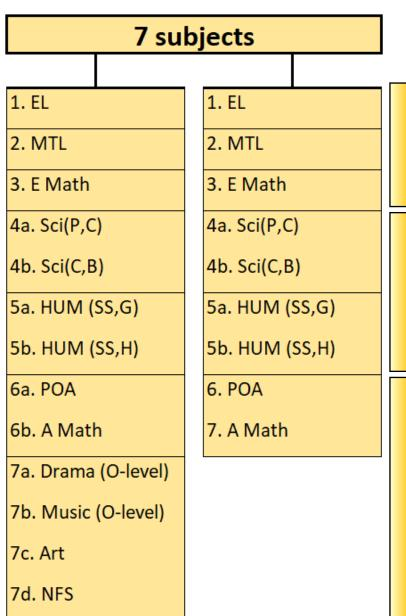
# **Subject Combinations**

6 subjects		
Languagos	1. EL	
Languages	2. MTL	
E Math	3. E Math	
Science	4a. Sci(P,C)	
	4b. Sci(C,B)	
	5a. HUM (SS,G)	
Humanities	5b. HUM (SS,H)	
POA,	6a. POA	
A Math	6b. A Math	
Coursework	6c. Drama (O-level)	
	6d. Music (O-level)	
	6e. Art	
	6f. NFS	



# **Subject Combinations**





• Fixed Subjects

1.Choose: Physics or Biology

2.Choose: Geography or History

3. Choose: POA and/or A Math

4. Choose: One Coursework (if applicable)

# **Subject Combinations**

	6 subjects	
Languages	1. EL	
Languages	2. MTL	
E Math	3. E Math	
C-i	4a. Sci(P,C)	
Science	4b. Sci(C,B)	
	5a. HUM (SS,G)	
Humanities	5b. HUM (SS,H)	
POA,	6a. POA	
A Math	6b. A Math	
	6c. Drama (O-level)	
6	6d. Music (O-level)	
Coursework	6e. Art	
	6f. NFS	

	7 sı
1. EL	
2. MTL	
3. E Math	
4a. Sci(P,C	)
4b. Sci(C,B	3)
5a. HUM (	SS,G)
5b. HUM (	SS,H)
6a. POA	
6b. A Matl	n
7a. Drama	(O-level)
7b. Music	(O-level)
7c. Art	
7d. NFS	

7 subjects		
	1. EL	
ΓL	2. MTL	
Math	3. E Math	
ci(P,C)	4a. Sci(P,C)	
ci(C,B)	4b. Sci(C,B)	
UM (SS,G)	5a. HUM (SS,G)	
IUM (SS,H)	5b. HUM (SS,H)	
OA	6. POA	
Math	7. A Math	
rama (O-level)		

Higher Level Subjects and Qualifying Criteria		
O-level EL		
O-level MTL	Must have taken the respective	
O-level E Math	subjects in Sec 2 at Higher Level (SBB), and scored at least 50%	
O-level Sci(C,B) / Sci(P,C)	(Overall).	
O-level Drama	Completed Drama Elective programme at Sec 2.	
O-level Music (EMP)	Pass the Enhanced Music Programme (EMP) Selection Test.	

Note: Each student is allowed to take up no more than three Higher Level subjects.


Qualifying Criteria for:		
7 subjects	At least 60% (Overall) in the Average Sec 2 results for EL, Math, Science and Best Humanities (EMSB).	
N(A)-Level A Math	At least 65% (Overall) in the results for Sec 2 Math, or 50% (Overall) for Sec 2 SBB (Exp) Math.	

# **Subject Combination Exercise Timeline**

Activity	Period
Release of Criteria and Subject Combination Options to Parents and students	Term 1 Week 9
Sec 3 Subject Combination Trial Exercise  Results will not be released to students but used for planning and deployment purposes.	Term 2 Week 10
Sec 3 Subject Combination Exercise  Information on the exercise will be given to all Sec 2 students in the October Principal's Letter and via PG	Term 4 Week 7
Release of Subject Combination Allocation Results	Term 4 Week 9
Appeal Period	Term 4 Week 9



### Singapore's Education System: An Overview



Many Pathways Multiple Opportunities Fulfilling Outcomes for All





# SLIDES AND RESOURCES

ABOUT US • EVENTS

RESOURCES

ACHIEVEMENTS

PROGRAMMES

ADMISSION

**MEMORIES** 







#### **RESOURCES**

Home > Resources > For Parents

### For Students

#### For Parents

### Monthly Principal's Letter

2022 Parent-Teacher Meeting (PTM)

Home-Based Learning (HBL)

Parents Gateway (PG)

Leave of Absence

### For Parents

Monthly Principal's Letter

2022 Parent-Teacher Meeting

Home-Based Learning

Parents Gateway

Financial Assistance Scheme

Leave of Absence

Family Life Education

Parent Support Group

Useful Links





# SLIDES AND RESOURCES



https://go.gov.sg/2022-smss-sec2subjectcombi







# Key Dates 2022

Event	Date
Parent – Teacher Meeting	27 May 2022
Speech & Prize Giving Day Racial Harmony Day	22 July 2022
End-of-Year Examinations (marking days)	14 and 17 October 2022
Head-start Lessons	25 October to 4 November 2022
Study Camp	7 to 11 November 2022



**ECG** 

# 'Commonly' Asked Questions

Qn: Currently my daughter is undecided on her future career direction. What criteria and guidance can be provided to help her ascertain her direction and therefore a decision on which subjects she should take to help her achieve this?

- Students are introduced to <u>MySkillsFuture Portal</u> during their CCE lessons. They may explore the site to complete the profiling tool and find out more about different industries and professions outside of lesson time.
- > Students are encouraged to speak to the ECG counsellor about their plans and clarify their doubts.

# 'Commonly' Asked Questions

**ECG** 

Qn: How do we help our child to select her subject combinations and future career?

- ➤ Parents can refer to this comprehensive handbook "Journeying with Our Children, Supporting their Aspirations" in supporting their children's ECG exploration.
- Please refer to the following websites for more details.
  - (1) MySkillsFuture Portal
  - (2) Careers @gov



# 'Commonly' Asked Questions

Leadership

Qn: What is the selection criteria for student leadership roles in school?

- There are a few leadership boards in the school namely the class committee, the house leaders, the CCA leaders, the Student Council and the Student Leadership Challenge Board.
- While there are slight differences in the selection process for each Board, all the student leadership roles look out for students who are good role models and influences to their peers. Hence, students' nominations as well as teacher feedback on their character will be taken into account.
- For some leadership roles, there will be an interview process to access their suitability for their role and a further probation before they take on the role formally.

# Commonly Asked Questions

**NDLP/PLD** 

Qn: [NDLP/PDLP]

What are the rules and regulations for students on usage of the laptop? We, parents, have a hard time in managing our child screen time.

- A. Teaching and learning device
  - Device Management Application (DMA) will also be installed in the student's laptop to allow teachers and parents to manage the device and the software.
  - White-listing
- B. Digital Literacies Programme (cyber wellness)
- C. Acceptable Use Policy for laptop and mobile phone
- D. Working with Students and Parents: Screen-time, ethical and responsible use, etc



# 'Commonly' Asked Questions

**NDLP/PLD** 

Qn: How can we connect our daughter's PLD to our own printers at home? Also, can the cut off time be extended?

- > This will be dependent on the DMA options.
- ➤ You can install applications of your choice, including printer if your DMA option is A. Additionally, with Option B, the parent can take total control of the device after school hours. . In addition to having the ability to install applications of choice, all activities on the device are not logged.
- ➤ If you would like to adjust your DMA options, please indicate via this form link https://go.gov.sg/smss-dma-options



### NDLP/PLD

Can we install soft-wares like printer drives?

How to track websites visited by children and if unsuitable, how to block those sites/domains?

This can be done if parents opted for <u>DMA Option A or Option B.</u>
Please refer to the announcement titled 'Selecting After-School Device Management Application (DMA) Parent Options for Personal Learning Devices (PLD)' sent out on 12 Oct 2021 for more information on the DMA options.

3) How to manage and monitor screen time? [control---- >> ----- self regulation]

- DMA Option B (See Qn 2)
- Phone applications?
- OB-Markers Agreement/discussion
- Self Regulation/Self Directed





### DEFAULT SETTING

• This is the selected option, if you do not request for either Option A or B. This option presents you with a dashboard from which you can view your child's/ward's browsing activity.

### **Option A**

- If you wish to have more flexibility with the Personal Learning Device (PLD), you can opt for Option A.
- This option allows you to install applications and to customise your child's/ward's sleep timing, while retaining the web filtering function, to protect your child/ward from unsafe contents.

### NDLP/PLD

### Option B

- For parents who wish to have total control of the device after school hours, they can opt for Option B.
- In addition to having the ability to install applications of choice, all activities on the device are not logged.
- It is important to note that by not logging activities, there is no content filtering in place to protect your child from unsafe web content. There is also no sleep hour restriction on the device, which means that the child/ward will be able to use the device at any time



**Lateral Transfer** 

- What are the Lateral Transfer criteria from Normal Technical to Normal **Academic or Normal Academic to Express?** 
  - Students should possess a positive learning attitude and be deemed able to cope with the rigour of a more demanding course at a higher level.
  - Normal Technical to Normal Academic
    - > To prepare for the NA course, students who qualify will be laterally transferred to 2NA the following year
    - > Students must obtain:
      - 1) Overall percentage of all subjects ≥ 75% AND
      - 2) Score ≥ 75% for English, Math & Science
  - Normal Academic to Express
    - Students must obtain:
      - 1) Overall percentage of all subjects ≥ 75% AND
      - 2) Score ≥ 75% for English, Math, Science and Best Humanities

\*Students offering SBB subjects will be awarded mark conversion.

