

Let our Light Shine!



Mission and Vision

Mission

To provide an all-round education in a Christ-centred environment to nurture confident, creative and caring young ladies who will serve God, the Country and the Community.

Vision

A Community of Learners
Growing and Glowing
For God.

School Values

Upholding Integrity
Learning Continuously
Taking Pride
Being Resilient
Showing Care

Programme

Main Room

Principal's Address

- 1. Introduction
- 2. Supporting Our Young Ladies
- 3. Options After National Exams
- 4. School Calendar
 - Key dates to note in 2022
 - Co-Curricular Support
 - Academic Support

Class Breakout Room

- 1. Time with Form Teachers
- Updates on Education and Career Guidance

Main Room

Q & A





School Leaders



Vice-Principal (Academic)

Ms Susan Toh



Principal

Ms Linda Lim



Vice-Principal
(Administration)

Ms Chrystine Woon



Key Personnel





Assistant Year Heads



Sec 1 AYH Mdm Suryati Bte Mail



Sec 2 AYH
Ms Carol Soh



Sec 3 AYH
Ms Lum Ying Lee



Sec 4 & 5 AYH Mrs Sharon Tan



Communication Channels

Print

- Publications
- Student Handbook
- Principal's Monthly Letter
- Termly Progress Reports

Events

- Parents-Teachers Mtg
- P's briefings
- Parenting talk

Non Print

- Tel: 64664525
- School Website
- Email stmargaretss@moe.edu.sg
- Email addresses of all FTs and Subj Trs
- Parents' Gateway

People

Formal/ Informal discussions between parents & staff



Communication Channels

Tel: 64664525 (Office)

Website: www.stmargaretssec.moe.edu.sg

Email: stmargaretss@moe.edu.sg

Email addresses of Form and Subject Teachers



Question 1

What are the things that bring our students (your daughters) joy?





St. Margaret's Secondary School

Accomplishment

Engagement

Things that they enjoy doing

- Music (Spotify, BTS, RV, Christian Music)
- Drawing (Manga, Design)
- Watching (K-Drama, Anime, Netflix)
- Singing , Dancing, Baking, Reading

Doing Well in School

- Being able to cope
- Being welladjusted
- Good grades

Relationship

Social

- My friends
- My cat/dog
- My teachers
- Being around people who don't judge me

Relationship

My Parents and Family

- Spending Quality Time
- The people whom I love

Meaning

Others??

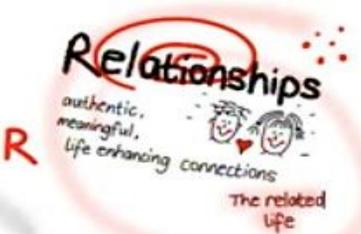
- Understanding people and bringing a smile to their face.
- Able to do things now that I struggled with before (growth)
- Bringing a smile to people around me
- Making a difference

Time for & with myself
Positive
Emotions
Food

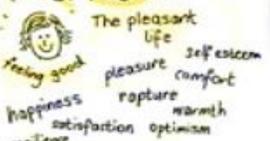








Positive



Well-being theory

FLOURISHING

Mortin Seligman



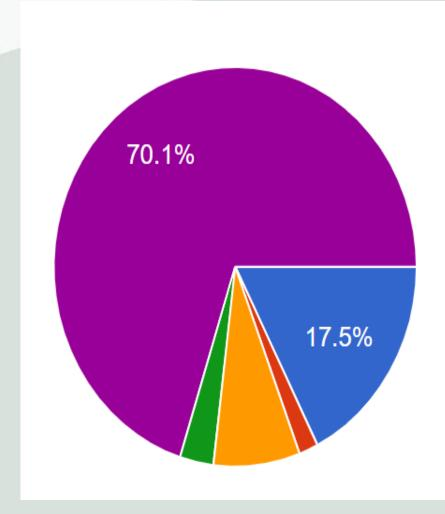


Question 2

Who gives our students/daughters (the most) stress?







- Parents
- Siblings
- Teachers
- Peers
- Myself



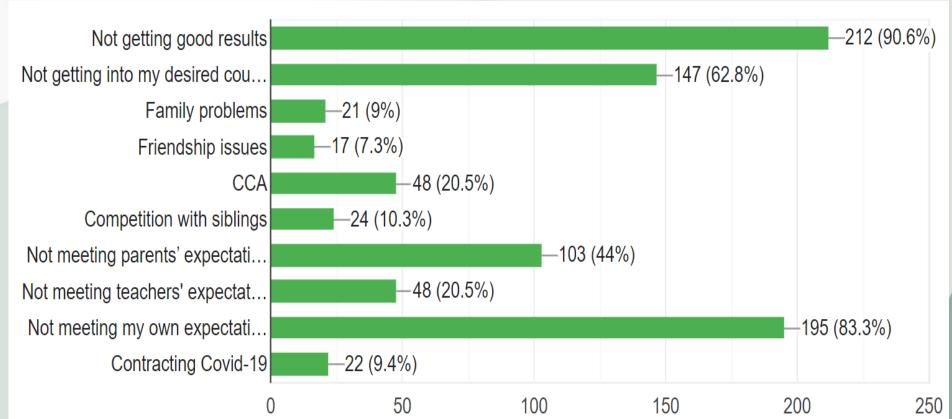
Question 3

What are <u>the areas</u> that give our students/daughters stress?





St. Margaret's Secondary School





St. Margaret's Secondary School

Founded 1842

Supporting your child's transition through

Secondary School

Build a caring home environment to nurture the social and emotional skills of your child using these S.A.F.E. tips.

SUPPORT

- Find out how your child's preferences are changing. Show interest by asking open-ended questions.
- Make a habit of chatting at a fixed time each day.

E.g. At dinner time.

AFFIRM

Remember your child's strengths.
 Build his/her self-esteem in those areas.

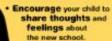
E.g. "You have the unique ability to get along well with people."

 Praise and affirm efforts in front of relatives and friends.

E.g. "She is very helpful towards her grandparents."

EMPATHISE

Acknowledge your child's varying emotions.
 E.g. "I understand you feel anxious about starting school without any of your old friends."



 Prioritise sufficient sleep.

Find out what secondary school life is like for

- students these days.
- Excite him/her about new experiences secondary school students can have.
- Encourage him/her to pick up a new hobby or hone skills in outdoor sports.

FAMILIARISE

 Limit his/her time spent on digital devices.



Spend Time Chatting. USE T.A.D.

Talk

Talk about the different realities faced by teens these days compared to the past.

E.g. How you communicated with friends without vocial media.

Ask

Ask about his/her thoughts and feelings on people and events around him/her or in the news.

Eig. What are some ways of flowing wholescone fun? Itse does he/she feel about the different types of jobs that about he different types of jobs that

Discuss

Discuss some acceptable boundaries with regard to the use of sectronic devices.

E.g. What are some rules for having a mobile phone (with or without a data plant?


QUICK TIPS

- Listen attentively to understand what your child might be feeling and thinking.
- Avoid providing advice immediately when not asked.



Ministry of Education





What adults can do?

- Do not take the rejection personally
- Continue to insist on basic courtesy from the teenager
- Help her be assertive without being mean
- Help the teenager realise that there are problems that are beyond them, and call for help is not betrayal of their friends


Technology:

- Preparing the teenager for the online world before she is allowed to navigate it but set the terms of use from the start
- Age appropriate exposure and material provision for the teenager
- Make clear to teenager rules of virtual social behaviour is the same as the of real social behaviour









#BeWell #BeConnected #BeALight



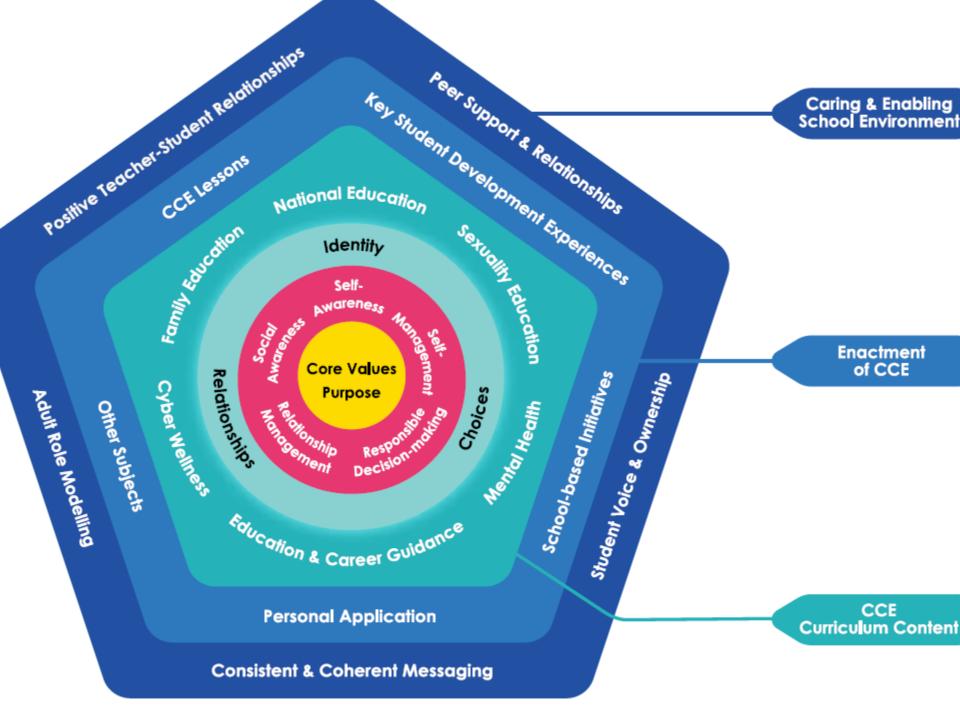


Figure 1: CCE Curriculum Frame

JOINT PRESS RELEASE





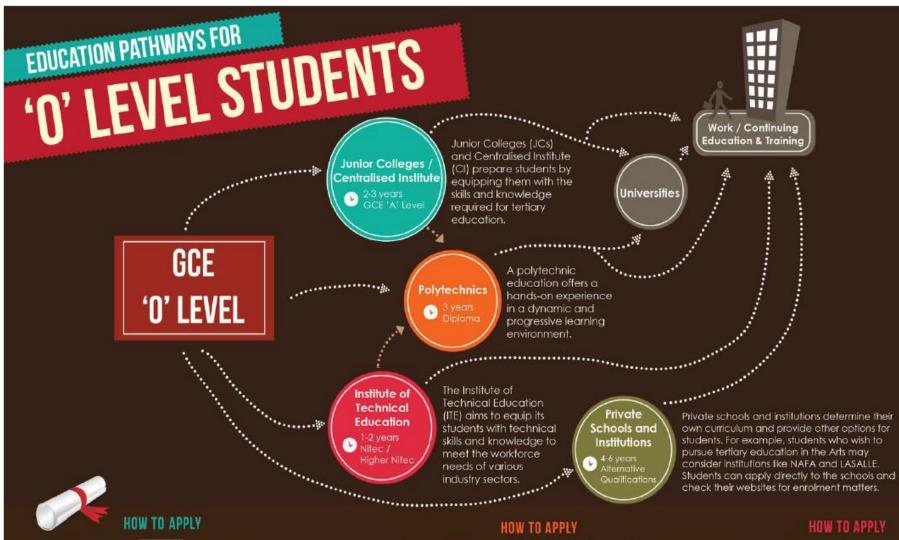
5 January 2022

RELEASE OF 2021 SINGAPORE-CAMBRIDGE GCE O-LEVEL EXAMINATION RESULTS AND 2022 JOINT ADMISSIONS EXERCISE

1. The results of the 2021 Singapore-Cambridge General Certificate of Education Ordinary Level (GCE O-Level) examination will be released on 12 January 2022, 2.00pm.

Results Release for School Candidates

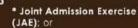






20 OR LESS for JCs AGGREGATE

Students may apply through:





L1R5

20 OR LESS for CI

* Direct School Admission-JC (DSA-JC) Exercise for those with greater range of student achievements and talents.



Students may apply through:

- * Joint Admission Exercise (JAE);
- * Joint Polytechnic Special Admissions Exercise (JPSAE) for students with special aptitude and talents; or
- * Direct Polytechnic Admission (DPA) Exercise which gives the polytechnic the flexibility to select students based on criteria other than exam results.

INSTITUTE OF TECHNICAL **EDUCATION**

HOW TO APPLY

- * For Nitec courses. students can participate in the Joint Intake Exercises (JIE) conducted by ITE.
- For Higher Nitec courses, students can take part in the Joint Admission Exercise (JAE).







- Post-secondary education and admissions section of the website.
- Students can use look for information on JAE, schools and courses offered by the institutions.
 - https://www.moe.gov.sg/post-secondary/admissions/jae





Ontions at the and of 15/ENI

	•	Options at the end of 4E/5N
No	Option	Requirement / Eligibility to Apply
1	A Levels	To enter a JC:

Subject-specific requirements To enter MI:

L1R5 must be <= 20* (before bonus points)

2

Polytechnic

General: Pass in EL and Maths Aggregate for 5 subjects including EL & Maths (EL R2 B2) must be <= 26* (before bonus points)

Subject-specific requirements

Subject-specific requirements

L1R4 must be <= 20* (before bonus points)

(Diploma)

Generally

Generally

Grade 1 - 7 in English Language Grade 1 - 7 in Mathematics (Elementary or Additional) or

Principles of Accounts Grade 1 - 7 in one other subject.

Nitec Course

@ ITE

Grade 1 – 8 in any 2 subjects

* R: Relevant Subject B: Best Subject

3 **Higher Nitec** Course @ ITE



So... Poly or JC?













Factors to consider for Poly vs JC selection

Polytechnic	JC
You are passionate about a specific area related to your career aspiration .	You prefer to dive deep into a content area . Your course of study opens more options for you at the university .

You prefer a more <u>applied learning</u> where there is direct **relevance** between **study** and **work.**You prefer learning that is more <u>conceptual.</u>

You prefer <u>freedom</u> to decide how you plan and use your time.

You prefer a <u>structured</u> time table.

You prefer to be treated like a <u>self-directed</u> You prefer the <u>regiment and routine</u> in a school setting.



Supporting the Students

- After school for selected students
- Stretch higher performing students
- Support students who needs help

Structured Remedial

- Career Counselling
- Form Teachers
- AED Counselling

Consultations

Scheduled tests given to students early in the term

- Pace LearningPeaking Excellence
 - Self Regulation

Authentic Assignments in selected subjects

- Types of assignments
 - Thinking (PRWC)
 - Timed Practice-Confidence





GCE O Level Examination

Examination	Date (TBC)*
MT/ MTB Written	30 May – 31 May
MT Listening Comprehension	5 Jul
MT Oral	6 Jul – 18 Jul
EL Oral	21 Jul – 1 Aug
HMT Oral	15 Aug – 19 Aug
Music Performing	27 Sep – 30 Sep
Science Practical	3 Oct – 13 Oct
EL Listening Comprehension	14 Oct
EOY Written	17 Oct – 14 Nov

^{*}Please refer to SEAB website for latest information

Guiding Students' Preparations for Examinations

Programme	Date	Students Involved
Remedial Lessons	Ongoing	Identified students
Consultation Sessions with Individual Teachers	Ongoing	Students to approach teachers based on individual needs
Parent-Teacher-Meeting	26 Jan	S4-1 to S4-5 & S5
MT Intensive Lessons	14 – 15 Mar	S4-1 to S4-5 & S5
CCA Suspension	8 Apr	All
Mid-Year Examinations	26 April – 12 May	All
Parent-Teacher-Meeting (with Form & Subject Teachers)	27 May	All
June Intensive Lessons	20 – 24 Jun	S4-1 to S4-5 & S5
4E5N Prelim Exams	15 Aug – 31 Aug	S4-1 to S4-5 & S5

Guiding Students' Preparations for Examinations

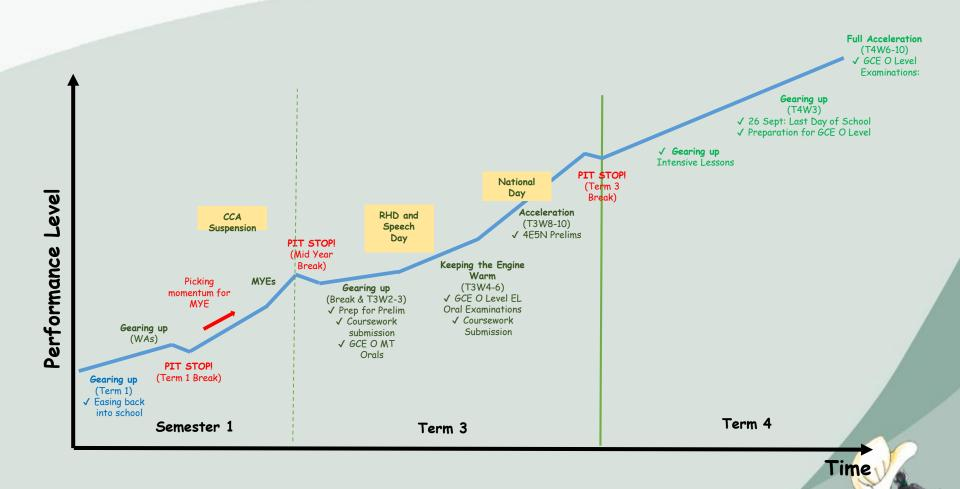
Programme	Date	Students Involved
Optional Self-Study (until 7pm)	22 Aug – 26 Sep	All S4 & 5
Last Day of School	26 Sep	S4-1 to S4-5 & S5
Study Leave	27 Sep – 16 Oct	S4-1 to S4-5 & S5

Guiding Students' Post-Secondary Options


Programme	Date	Students Involved
ECG Fair (online)	11 Feb – 4 Apr	All S4 and S5











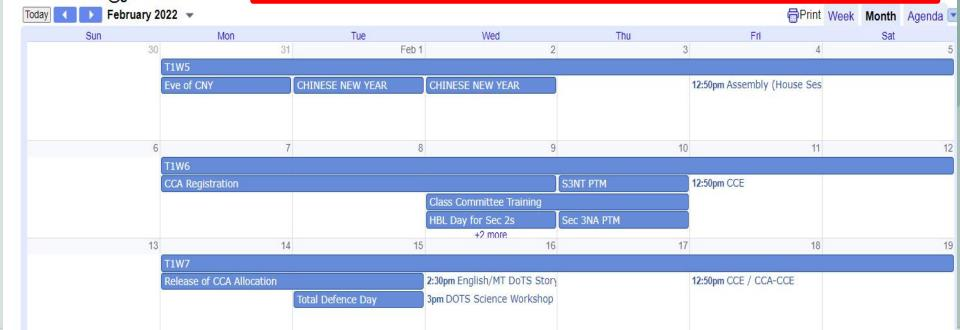
EVENTS

Home > Events > School Calendar

School Calendar

smsscalendar@gmail.com

Home > Events > School Calendar



Key Dates 2022

Event	Date
CCA Fair	14 January
CCA Stand down	8 April
Mid Year Exams	26 April – 12 May
Mid Year Marking Day	13 May
Racial Harmony Day Speech & Prize Giving Day	22 July



Q&A

Use of PLD

1) How long and how often the PDL is used in the classroom? Is there any need to use PDL <u>after</u> school?

Use of PLD varies from day to day depending on the lessons designed by the teachers. However, as many teachers have uploaded digital copies of learning resources on Google Classroom, the students are likely to use PLD to access these resources during class time. Many students are annotating on these digital resources as a form of note taking in class.

- 2a) Can we install softwares like printer drives?
- 2b) How to track websites visited by children and if unsuitable, how to block those sites/domains?

This can be done if parents opted for <u>DMA Option A or Option B.</u>
Please refer to the announcement titled 'Selecting After-School Device Management Application (DMA) Parent Options for Personal Learning Devices (PLD)' sent out on 12 Oct 2021 for more information on the DMA options.

3) How to manage and monitor screen time?

[control---- spy ----- self regulation]

- DMA Option B (See Qn 2)
- Phone applications?
- OB-Markers Agreement/discussion
- Self Regulation/Self Directed





Use of PLD

DEFAULT SETTING

• This is the selected option, if you do not request for either Option A or B. This option presents you with a dashboard from which you can view your child's/ward's browsing activity.

Option A

- If you wish to have more flexibility with the Personal Learning Device (PLD), you can opt for Option A.
- This option allows you to install applications and to customise your child's/ward's sleep timing, while retaining the web filtering function, to protect your child/ward from unsafe contents.

Option B

- For parents who wish to have total control of the device after school hours, they can opt for Option B.
- In addition to having the ability to install applications of choice, all activities on the device are not logged.
- It is important to note that by not logging activities, there is no content filtering in place to protect your child from unsafe web content. There is also no sleep hour restriction on the device, which means that the child/ward will be able to use the device at any time





Use of PLD

4) Will Sec 5 students get PLDs?

No, we will not facilitate procurement of PLDs for Sec 5 as they will only need to use it for less than a year. For lessons that require the use of computing devices, mobile labs will be made available to them.





Slides and Resources

EVENTS



ABOUT US

RESOURCES

<u>Home</u> > <u>Resources</u> > For Pare

RESOURCES

For Students

For Parents

Monthly Principal's Letter

2022 Parent-Teacher Meeting (PTM)

Home-Based Learning (HBL)

Parents Gateway (PG)

Leave of Absence

For Parents

Monthly Principal's Letter
2022 Parent-Teacher Meeting
Home-Based Learning
Parents Gateway
Financial Assistance Scheme
Leave of Absence
Family Life Education
Parent Support Group
Useful Links



Thank You!

